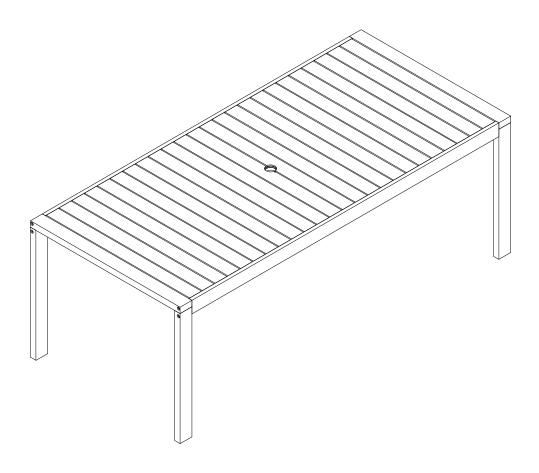
Bolton Furniture

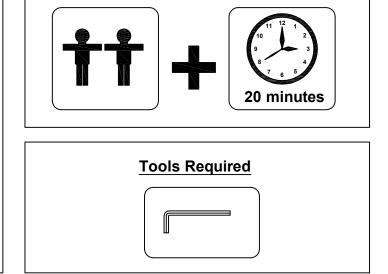
Dining Table



REPLACEMENT PARTS

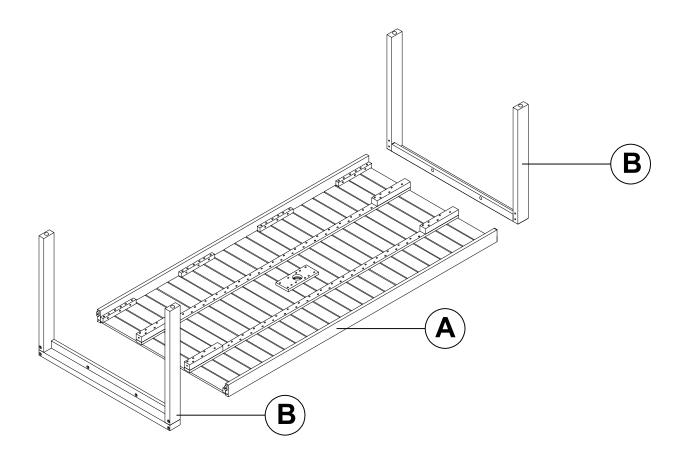
Please do not contact the company purchased from as we can help you faster. Order replacement parts and hardware at " www.boltonfurniture.com "






www.boltonfurniture.com

Part list - Dining Table

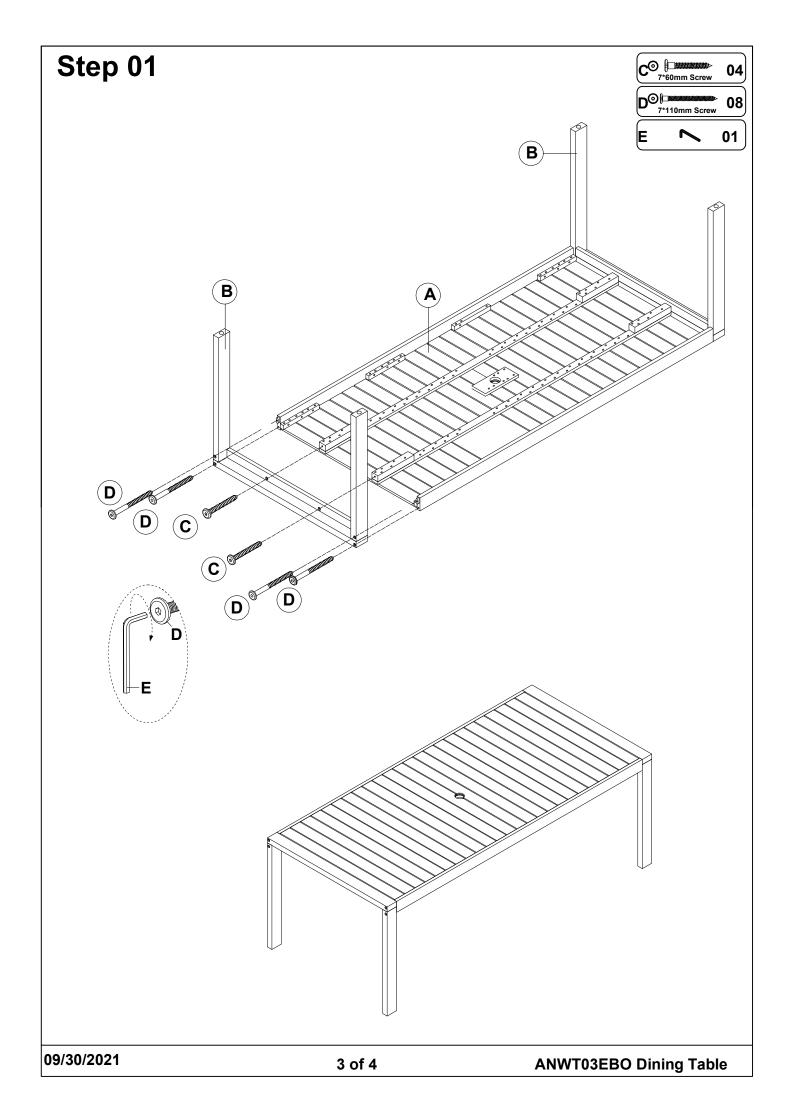


Identifying the hardware-Identify the hardware using the illustrations below









Care & Maintenance

While weathering and color variation over time is natural for outdoor wood furniture, we recommend the following care and maintenance for best results: .Store wood furniture indoors out of season. Make sure furniture is completely dry before storage.

- . Cover wood furniture with outdoor covers when left outside during inclement weather or when not in use.
- . Wipe spills with a clean dry cloth.
- . Avoid the use of harsh cleaners and abrasives. Do not power wash.
- . Use Teak Oil to protect from sun and weather exposure. This will require light sanding. Use a natural bristle brush or lint free cloth to apply the oil. Usually, oil should be reapplied every two to three months. Before each application, clean thoroughly and make sure your furniture is completely dry.
- .Inspect your furniture every three to six months. Tighten any loose fittings or bolts as required.

IMPORTANT! RETAIN THESE INSTRUCTIONS FOR FUTURE REFERENCE